REIDIN-GYODER NEW HOME PRICE INDEX: FEBRUARY 2013 RESULTS

Issue: 27





INDEX SUMMARY

- According to the results of REIDIN-GYODER New Home Price Index, in February 2013 there is 0.23% increase with respect to the previous month and in compliance with February 2012 there is 8.84% increase.
- According to February 2013 results of REIDIN-GYODER New Home Price Index, "Trademarked Projects" in Istanbul European side shows 0.22% increase and 0.14% increase in Asian side.
- According to February 2013 results, REIDIN-GYODER New Home Price Index shows the decrease of 0.16% in 1+1 flat type; increase of 0.08% in 2+1 flat type; increase of 0.24% in 3+1 flat type and increase of 1.38% in 4+1 flat type with respect to the previous month.
- According to February 2013 results, REIDIN-GYODER New Home Price Index reveals that there is 0.16% decrease in 51-75sqm size; 0.08% increase in 76-100sqm; 0.23% increase in 101-125sqm size; 0.32% increase in 126-150sqm and 0.89% increase in 151sqm and bigger sized properties with respect to the previous month.





REIDIN-GYODER NEW HOME PRICE INDEX (JAN.2010=100)

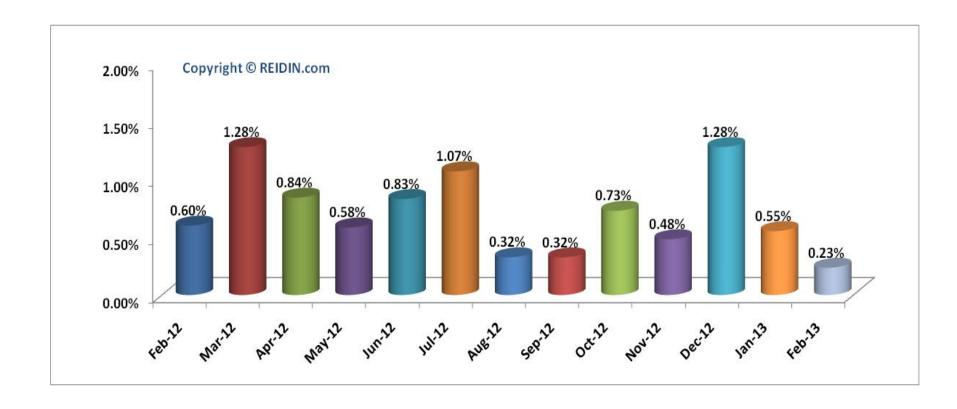


	Index Value: February 2013	% Change in Month	% Change in Past Year	% Change in Base Period
New Home Index	128.0	0.23%	8.84%	28.00%





% CHANGE IN REIDIN-GYODER NEW HOME PRICE INDEX

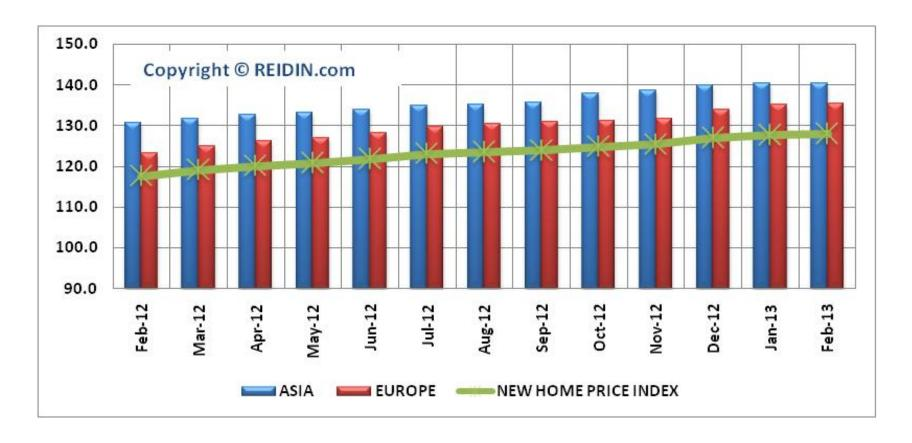


According to the results of REIDIN-GYODER New Home Price Index, in February 2013 there is 0.23% increase with respect to the previous month and in compliance with February 2012 there is 8.84% increase.





REIDIN-GYODER NEW HOME PRICE INDEX: ISTANBUL ASIAN-EUROPEAN SIDE PROJECTS (JAN.2010=100)

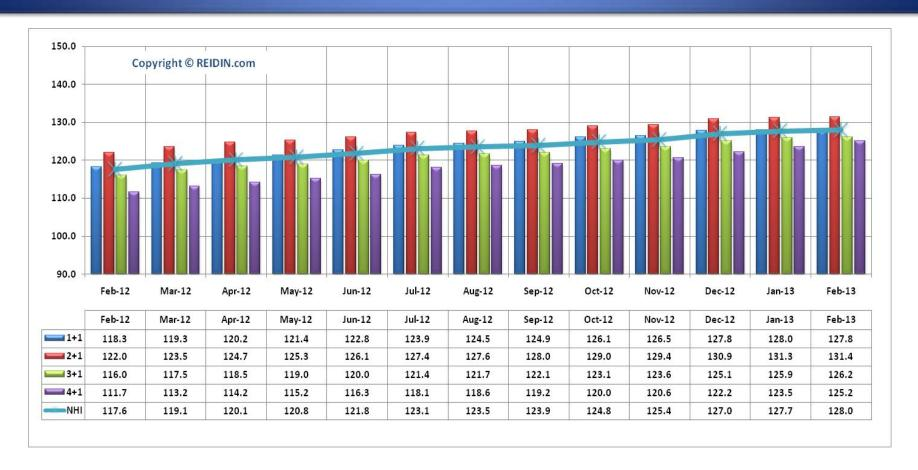


According to February 2013 results of REIDIN-GYODER New Home Price Index, "Trademarked Projects" in Istanbul European side shows 0.22% increase and 0.14% increase in Asian side.





TYPE OF HOUSES: NUMBER OF ROOMS (JAN.2010=100)



According to February 2013 results, REIDIN-GYODER New Home Price Index shows the decrease of 0.16% in 1+1 flat type; increase of 0.08% in 2+1 flat type; increase of 0.24% in 3+1 flat type and increase of 1.38% in 4+1 flat type with respect to the previous month.





TYPE OF HOUSES: NUMBER OF ROOMS

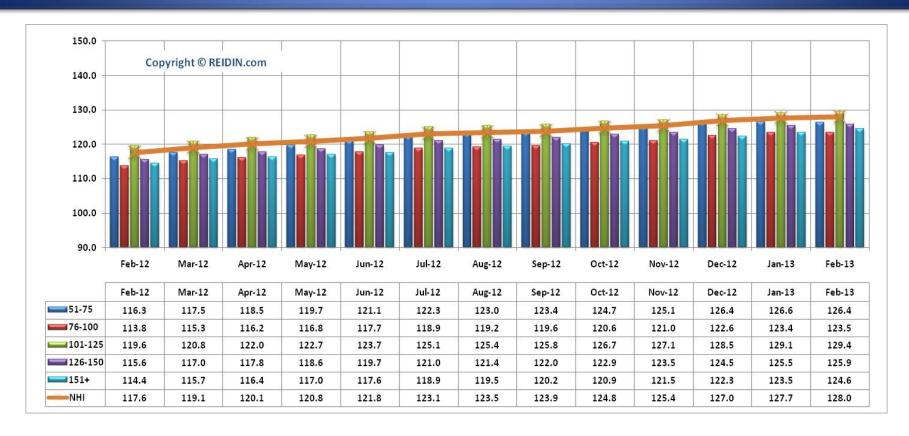
Type of Houses	Index Value: February 2013	% Change in Month	% Change in Past Year	% Change in Base Period
1+1	127.8	-0.16%	8.03%	27.80%
2+1	131.4	0.08%	7.70%	31.40%
3+1	126.2	0.24%	8.79%	26.20%
4+1	125.2	1.38%	12.09%	25.20%

Base Period: January 2010=100





TYPE OF HOUSES: SIZE RANGE (JAN.2010=100)



According to February 2013 results, REIDIN-GYODER New Home Price Index reveals that there is 0.16% decrease in 51-75sqm size; 0.08% increase in 76-100sqm; 0.23% increase in 101-125sqm size; 0.32% increase in 126-150sqm and 0.89% increase in 151sqm and bigger sized properties with respect to the previous month.





TYPE OF HOUSES: SIZE RANGE

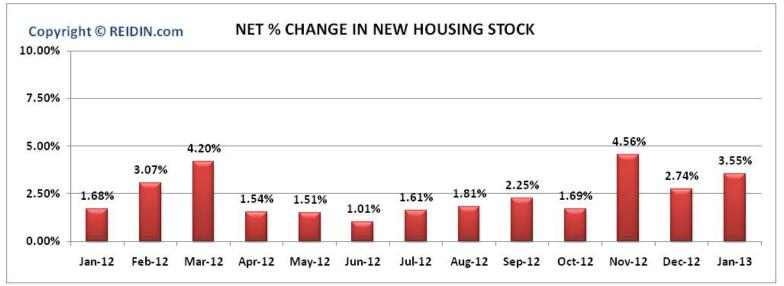
Type of Houses	Index Value: February 2013	% Change in Month	% Change in Past Year	% Change in Base Period
51-75 SQM	126.4	-0.16%	8.68%	26.40%
76-100 SQM	123.5	0.08%	8.52%	23.50%
101-125 SQM	129.4	0.23%	8.19%	29.40%
126-150 SQM	125.9	0.32%	8.91%	25.90%
151 SQM +	124.6	0.89%	8.92%	24.60%

Base Period: January 2010=100





REIDIN-GYODER NEW HOUSING STOCK









REIDIN-GYODER NEW HOME PRICE INDEX

What is?

It is the indicator index, which is developed from the properties of corporate real estate investment firms generally known as "Trademarked Projects", and recently has been produced in many countries like USA, Australia, Canada.

Methodology

The monthly REIDIN-GYODER New Home Price Index uses a "stratified median index" approach for index calculation—an approach that is widely used for indexing housing prices. Taken January 2010 (January 2010=100) as the base period, is calculated with the formula of Laspeyres.

Coverage

REIDIN-GYODER New Home Price Index is calculated on 62 projects and with a monthly average number of 22,500 properties presented by 24 developers.





PARTICIPANT DEVELOPERS







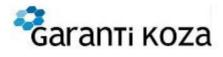














































REIDIN TURKEY REAL ESTATE INDICATORS

Indices

- REIDIN GYODER New Home Price Index
- REIDIN GYODER Office Index
- REIDIN Residential Property Price Index (Sales and Rent)
- REIDIN Housing Affordability Index
- REIDIN Rental Affordability Index
- REIDIN Gross Rental Yield Index

Modules

- REIDIN Property Valuation Analysis Module
- REIDIN Loan-to-Value Calculation Module
- REIDIN Price-Rent Ratio Calculation Module



CONTACT US

REIDIN.com - Istanbul Office

Avni Dilligil Sokak, C Blok, No: 7/13 34360, Mecidiyeköy, Istanbul, Turkey

T: + 90 212 347 53 45

F: + 90 212 347 53 46

www.reidin.com info@reidin.com

